STEEL FENCE

Attractive & Super Safe

Steel Tubular Fencing

Steel tubular fence is an ornamental fencing with high defense effect to secure site security in commercial, residential and industrial applications.

It is available for hot dipped galvanised or colorful powder coating for outdoors.

There are a variety of styles and sizes for your high aesthetic & security requirements.



FEATURES & BENEFITS

Solid Welded Structure

360° full welding technology ensures firm structure to prevent being damaged. Skillful welding keeps small welding point.

Strong Anti-Corrosion Surface

Hot dipped galvanized or powder coating surface guarantees more than 25 years life, even in the harshest environments.



Imposing but Generous Appearance

Straight top, wave top, staggered top, or decorative rings added in the vertical picket gap satisfy all your requirements.




Excellent Terrain Adaptability

Custom design and manufacture can make steel fence adapt for any terrains, including uneven or stepped install conditions.





TECHNICAL DETAILS



Flat-top Steel Fence

Dimensions (H × W): $6' \times 8'$, $10' \times 8'$, $7' \times 8'$, $8' \times 8'$ optional.

Residential use dimensions ($H \times W$): $3' \times 8'$, $3.5' \times 8'$, $4' \times 8'$,

4.5' × 8', 5' × 8' optional.

Horizontal rail O.D.: 1.26" × 1.26", 1.58" × 1.58", 1.78" × 1.78", 2" × 2" optional.

Horizontal rail wall thickness: 0.05"-0.08".

Vertical picket O.D.: 0.63" × 0.63", 0.75" × 0.75", 1" × 1".


Vertical picket wall thickness: 0.05"–0.08".

Gap: 4.15", 4.33", 4.53", 4.57", 4.9", 5.12" optional.





 ${
m DB}$ fencing



Spear-top Steel Fence

Dimensions (H × W): 6' × 8', 10' × 8', 7' × 8', 8' × 8' optional.

Residential use dimensions (H × W): $3' \times 8'$, $3.5' \times 8'$, $4' \times 8'$, $4.5' \times 8'$, $5' \times 8'$ optional.

Horizontal rail O.D.: 1.26" × 1.26", 1.58" × 1.58", 1.78" × 1.78",

2" × 2" optional.

Horizontal rail wall thickness: 0.05"-0.08".

Vertical picket O.D.: 0.63" × 0.63", 0.75" × 0.75", 1" × 1".

Vertical picket wall thickness: 0.05"-0.08".

Gap: 4.15", 4.33", 4.53", 4.57", 4.9", 5.12" optional.

Rod-top Steel Fence

Dimensions (H × W): 6' × 8', 10' × 8', 7' × 8', 8' × 8' optional.

Residential use dimensions (H × W): $3' \times 8'$, $3.5' \times 8'$, $4' \times 8'$, $4.5' \times 8'$, $5' \times 8'$ optional.

Horizontal rail O.D.: 1.26" × 1.26", 1.58" × 1.58", 1.78" × 1.78", 2" × 2" optional.

Horizontal rail wall thickness: 0.05"-0.08".

Vertical picket O.D.: 0.63" × 0.63", 0.75" × 0.75", 1" × 1".

Vertical picket wall thickness: 0.05"-0.08".

Gap: 4.15", 4.33", 4.53", 4.57", 4.9", 5.12" optional.



Curved-top Steel Fence

Dimensions (H × W): $6' \times 8'$, $10' \times 8'$, $7' \times 8'$, $8' \times 8'$ optional.

Residential use dimensions (H × W): $3' \times 8'$, $3.5' \times 8'$, $4' \times 8'$, $4.5' \times 8'$, $5' \times 8'$ optional.

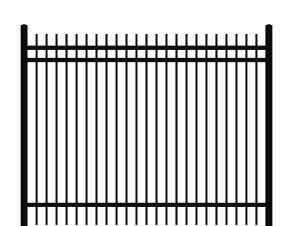
Horizontal rail O.D.: 1.26" × 1.26", 1.58" × 1.58", 1.78" × 1.78", 2" × 2" optional.

Horizontal rail wall thickness: 0.05"-0.08".

Vertical picket O.D.: 0.63" × 0.63", 0.75" × 0.75", 1" × 1".

Vertical picket wall thickness: 0.05"-0.08".


Gap: 4.15", 4.33", 4.53", 4.57", 4.9", 5.12" optional.





STEEL FENCE

DIFFERENT SIZES AND STYLES ARE AVAILABLE











Fence Post

Post dimensions (O.D. × TH):

2.36" × 2.36" × 0.08" 2.56" × 2.56" × 0.08" 3.15" × 23.15" × 0.08" 4" × 4" × 0.12" optional.

Post height: 8.9', 10' optional.

Finish:

Full hot dipped galvanized. Pre-galvanized and powder coating. Color: Silver, gray, black,etc.

Accessory List:

1 post cap 4 set brackets 12 sets self drilling screw.











